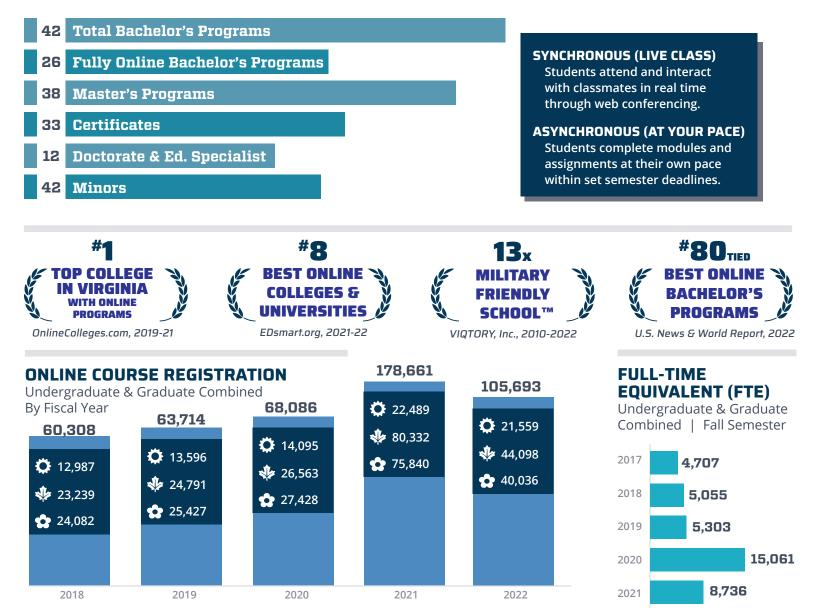
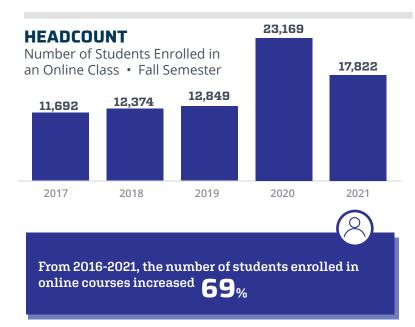


120+ PROGRAMS ONLINE

Created on campus, accessible anywhere — same content, faculty, academic rigor and diploma.

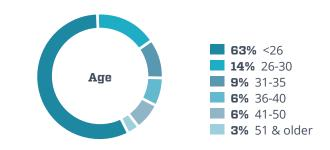






DEMOGRAPHICS

The ODUOnline Student | 2021

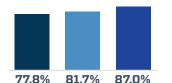


ATTITUDES & PERCEPTIONS

Data from 2021-22 Senior Student Satisfaction Survey



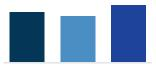
96.7% 95.7% 97.2% were satisfied or very satisfied with their overall ODU experience



were satisfied or very satisfied with the quality of advising they received in their major



88.0% 88.7% 87.3% were satisfied or very satisfied with their sense of connection with faculty members



81.5% 78.8% 86.4% a lot or to a very great extent, actively participated in their classes



Completed most coursework via:

Both face-to-face & ODUOnline

Face-to-face only

ODUOnline only

86% of ODU students who have taken

mostly online

courses say

they would

recommend ODU to others.

> Our partners provide additional resources and support to help our students stay on track, such as:

- admission pathways
- technical support
- computer labs
- library access
- disability services
- and more...

11%

60%

Full Time

66%

77% of our online students (-

week while enrolled in school

taking all face-to-face classes.

Enrollment Status for students enrolled in online classes

– compared to 58% of those

work at least 20 hours per

Half Time or more

23%

<Half Time



PARTNERSHIPS FOR STUDENT SUCCESS

ODU has partners in Virginia, as well as nationally and internationally.

Data as of July 2022